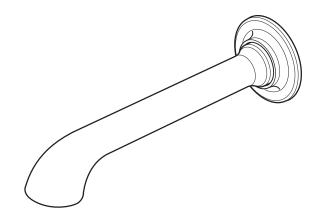


BOOTH & CO.



This instruction booklet covers model:

BC-AXB-140-CP BC-AXB-140-BN

VADO Wedmore Road, Cheddar, Somerset, England BS27 3EB tel 01934 744466 fax 01934 744345 www.vado.com

sales@vado.com

AXBRIDGE

BC-AXB-140-CP BC-AXB-140-BN INSTALLATION GUIDE



Version 1, 1-5-19

Welcome

Thank you for choosing VADO

Our products can be found in some of the most prestigious hotel, commercial and residential developments across the world, therefore you can expect exceptional product quality and outstanding customer service.

This product has passed through stringent quality assurance processes coupled with demanding lifecycle mechanical testing to ensure it reaches the exacting standards that allow us to offer our premium 12 year guarantee.

We work to ensure our product designs are harmonious with all sanitaryware, so when you choose VADO, your choice of coordinating items is unlimited.

With VADO, you can really let your inspiration flow.

For any technical or operational queries please contact our experienced aftersales team on 01934 745163.

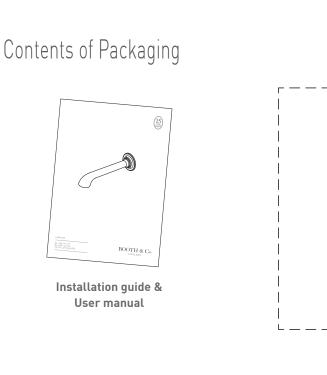
Important - please read

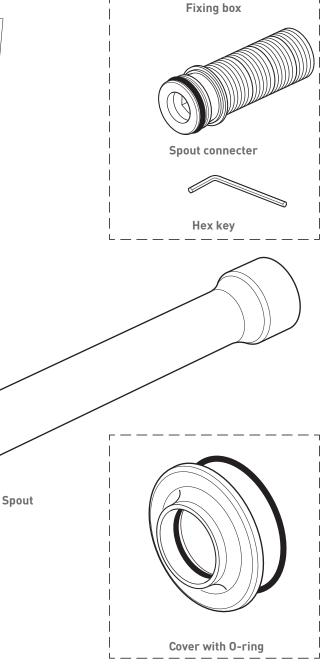
Please read these instructions carefully before starting installation and keep for future reference.

Remove all packaging and check the product for missing parts or damage before starting installation.

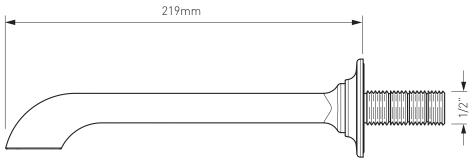
Please take great care when installing this mixer not to damage its surface. **Warning!** Please check for any hidden cables and pipes before drilling holes in the wall. **Note:** The fixings supplied are for solid walls only. If you are fitting the accessory to a

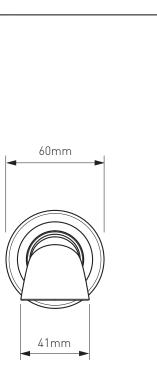
partition or wall of particularly soft substrate you will need specialist fixings.



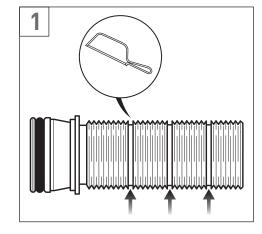


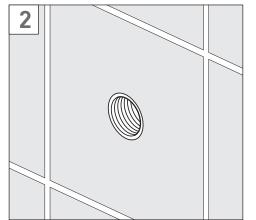
Dimensions

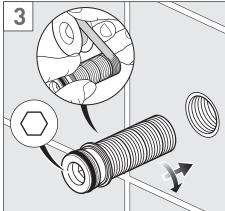


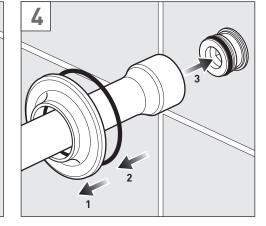


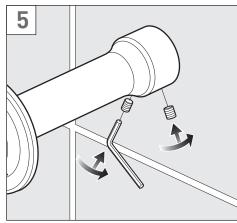
Installation - Quick guide

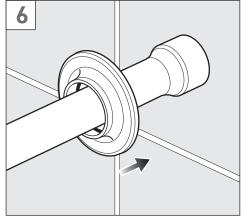






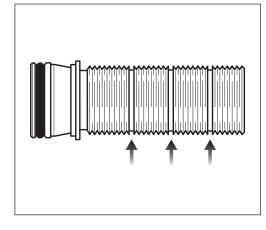






Installation

Please note the spout connecter can be reduced in length by cutting with a hacksaw at any of the 3 position (see right) remove any burrs.



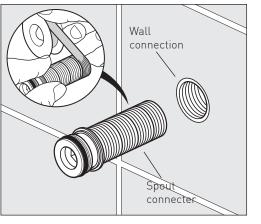
Prepare the end of the pipe work with an $\frac{1}{2}$ " fixed elbow (not supplied) fix in the correct position.

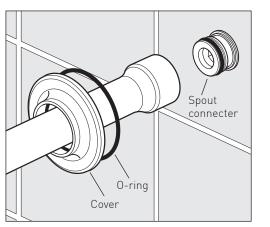
Connect the water supply to the elbow and flush through.

Using PTFE tape screw the spout connecter into the elbow and tighten using an hex key in the end of the spout connecter.

Slide the cover over the end of the spout, make sure that the O-ring is in position within the cover.

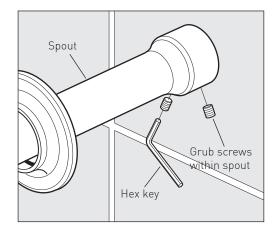
Carefully slide the spout onto the spout connecter and over the bracket until it touches the wall, make sure not to damage the seal on the spout connecter.





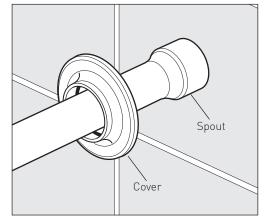
Installation

From the underside tighten the 2 x grub screws with the supplied hex key



Slide the spout along until it makes contact with the wall.

It is recommended that the cover is sealed with a thin bead of sealant around three sides to provide a watertight seal between the cover and the wall material, leaving the bottom edge free to allow for maintenance purposes.



Cleaning instructions

Notes

The electroplating on this product is finished to the highest standard. Due care needs to be taken to ensure the appearance is retained.

We recommend cleaning all products with a soft damp cloth ONLY and advise strongly against the use of all aggressive/corrosive cleaning products i.e. powders and liquids. If these instructions are not followed, this may invalidate your guarantee in the event of a problem occurring.

Guarantee

All VADO and Booth & Co. products come with a 2 year guarantee as standard. Within this guarantee period VADO will provide replacement parts and any labour **[SEE NOTE 1]** needed to complete the product repair.

This standard guarantee may be extended by registering your product to give up to a 15 year guarantee period. Once registered:

VADO chromed brassware and stainless steel products have a 12 year guarantee (2 years parts and labour plus 10 years parts only).

Individual by VADO and Booth & Ćo. products have a 15 year guarantee (2 years parts plus 13 years parts only) with the exception of Sensori products (please see details of guarantee below).

VADO Sensori Smart Touch and Smart Dial products have a 5 year guarantee (parts and labour).

VADO Identity and i-tech products have a 5 year guarantee (2 year parts and labour plus 3 years parts only).

All other VADO products have a 3 year guarantee (2 years parts and labour plus 1 year parts only) [SEE NOTE 2].

VADO electric showers have a 2 years parts and labour guarantee.

Guarantee conditions

Our products are guaranteed against manufacturing defects from the date of purchase until the expiry of the relevant guarantee period shown above.

The guarantee is only valid if:

• The product has been installed, used and maintained in accordance with VADO's instructions and subjected to normal use only.

• The defect is not due to use of an unsuitable or inadequate water or power supply.

• The defect is not due to accident, misuse, neglect or incorrect/inappropriate repair (other than by VADO or VADO authorised agents) or damage caused by foreign objects or substances.

• The extended guarantee is only available if you have completed the Guarantee Registration Process.

This can be done via the VADO website or via phone to our aftersales team. Registration must be completed within 6 months from date of purchase.

Under the extended guarantee period VADO will, at its option, offer to supply any replacement product (or component part) assessed to be defective **[SEE NOTE 3]**.

The guarantee (whether standard or extended) is non-transferable to any subsequent owner. All claims under the guarantee should be notified in the first instance to our Aftersales department, contact details below, this must be done no later than the last day of the relevant guarantee period. All claims must be accompanied by proof of purchase (sales receipt or delivery note) from an official VADO dealer.

The guarantee does not extend to any consequential loss or damage.

After repair or replacement, the relevant guarantee period will be calculated from the original date of purchase.

VADO operates a policy of continuous product development and therefore reserves the right to change the product, packaging and documentation specifications without notice.

NOTES:

[1] Labour via our engineer network is only available in the UK. Attendance by a VADO engineer or sub- contract engineer will be under our standard terms and conditions.

[2] VADO spare parts and shower hoses are under a parts only guarantee.

[3] VADO reserves the right to charge in advance for a product (or replacement part) pending collection and investigation (at VADO expense) to confirm a defect is due to a manufacturing issue. If a defect is found the charge will be refunded or cancelled. This guarantee is in addition to and does not affect your statutory rights as a consumer.

Tel: 01934 745163

Email: aftersalescare@vado.com